
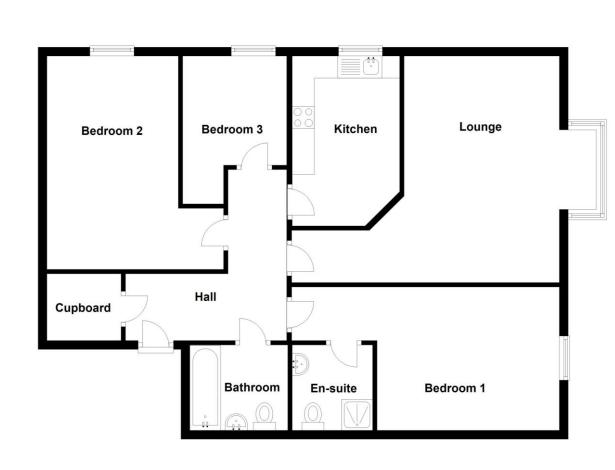
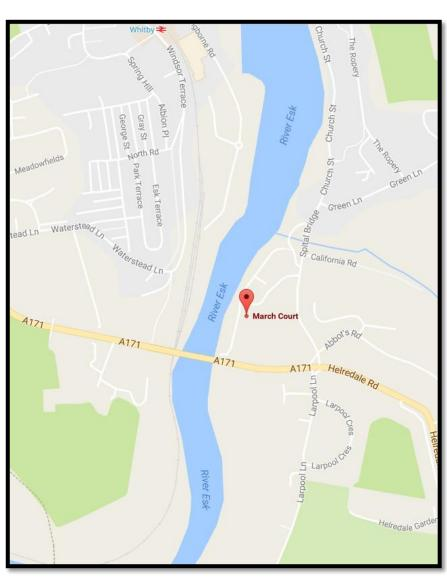
# 12 MAITBY YO22 4FN MHITEHALL LANDING







## 15 MARCH COURT, WHITEHALL LANDING WHITBY YO22 4FN

#### **DESCRIPTION**

Whitehall Landing remains a very popular development and with its harbourside location, lovely communal outside space and designated parking - it is not hard to see why. We are delighted to present to the market this incredibly spacious 3 bedroom, 1st floor apartment located within 'March Court' which is a block situated in the centre of the development.

The accommodation briefly comprises an entrance hall, a large cupboard, a bathroom with a modern white suite made up of a bathroom with 'Mira Sport Accent' shower above, a w.c and handbasin, a master bedroom with the benefit of an en-suite shower room, a huge lounge at over 16ft in width, a kitchen with a built-in oven and hob and plumbing for an automatic washing machine and 2 further good-size bedrooms.

The apartment is warmed by efficient thermostatically controlled 'Farho' electric heaters and hot water is provided via a 'Albion' hot water storage unit. There are Chrome heated towel rails to both the bathroom and ensuite shower room. There is double glazing throughout.

There is a designated parking space for this apartment which is valuable commodity indeed. Parking in Whitby is rare and sought-after.

With a telephone entry system and a lift serving all floors this is a property which will appeal to a variety of buyers whether they are looking for a lucrative holiday let, a second home or a permanent residence. The apartment has, until recently, been let out on a long-term rental.

There is a comprehensive management agreement in place. An annual contribution is payable by the owner of each apartment and the management company oversee the upkeep of the communal areas, deal with external repairs to the buildings and maintenance of the internal communal hallways, stairs and lifts..etc..

Call Hendersons to find out more or to book closer inspection.

ENTRANCE HALL / INNER HALL 12' 5" x 12' 9" (3.78m x 3.88m) LOUNGE 11' 3" x 16' 8" (3.43m x 5.08m)

KITCHEN 7' 8" x 12' 7" (2.34m x 3.83m) BEDROOM 1 19' 6" x 10' 8" (5.94m x 3.25m)

EN-SUITE SHOWER ROOM OFF BEDROOM 1 6' 0" x 5' 7" (1.83m x 1.70m)

BEDROOM 2 9' 9" x 15' 10" (2.97m x 4.82m) BEDROOM 3 8' 2" x 8' 1" (2.49m x 2.46m) BATHROOM 6' 4" x 7' 3" (1.93m x 2.21m)

#### WHITEHALL LANDING

Located in the very heart of Whitby Whitehall Landing is a modern development located half a mile, a ten minute pleasant harbourside walk, from the very centre of the town. Whitehall Landing boasts outstanding waterside, harbour and Abbey views. This is truly an ideal base from which to explore Whitby. The development boasts communal areas including picnic spots, playareas and harbourside walkways. Each property benefits from an allocated parking space.

#### MANAGEMENT & MAINTENANCE

There is an annual fee of £1022.96

#### **CONTENTS**

A washing machine within the kitchen and a wardrobe and chest of drawers within the 2<sup>nd</sup> bedroom can be included in the sale price if a purchaser wished to have them.

PLEASE NOTE: THIS PROPERTY IS OFFERED WITH VACANT POSSESSION.

■ EPC rating: C ■ Council tax band: C ■ Tenure: Leasehold ■ Property Ref: 2053

### Guide Price £185,000













Want to book a viewing or know more about this property?

Call our one of our property advisors 7 days a week on

 $01947\ 60\ 26\ 26$  we are open to 7pm through the week.

